



LINE: CURVED GLASS DELI MERCHANDISER

MODEL: TEM

PICTURE:



USE	CAPA	CAPACITY AND DIMENSIONS				
* Supermarkets	MODEL	TEM-100	TEM-150	TEM-200		
* Dairy * Bakery * Fast food * Delicatessen * Etc	Capacity (cubic feet)	12.71	18.3	24		
	Capacity (liters)	360	518.1	680		
	Compressor	1/4 HP	1/4 HP	1/3 HP		
	Height X Width X Depth	114.8 x 100 x 90.6 cm (45.2" x 39.3" x 35.7")	114.8 x 144 x 90.6 cm (45.2" x 56.6" x 35.7")	114.8 x 188.7 x 90.6 cm (45.2" x 74.3" x 35.7")		

FEATURES:

- Double tempered curved glass
- Adjustable shelves
- 3 exhibition levels
- Stainless steel bottom for easy cleaning.
- Frontal access to the condensing unit for easy maintenance

LINE:

CURVED GLASS DELI MERCHANDISER

MODEL:

TEM

BENEFITS



LOW ENERGY CONSUMPTION

Thanks to its refrigerant system, to its insulation, the TEM deli cases guarantee big savings on energy.



ENVIRONMENTAL CARE

The refrigerant used on TORREY products is CFC's free, which doesn't damage ozone layer.



AUTOMATIC DEFROST CYCLE

Cooling system features automatic hot gas defrost cycle. It is no necessarily unplug the equipment, you won't waste time defrosting it.



HYGIENE AND EXCELLENT PRESENTATION

Stainless steel top and shelves, provide a long lasting sanitary appearance


MODEL	TEM-100	TEM-150	TEM-200
Capacity (cubic feet)	12.71 cubic feet	18.3 cubic feet	24 cubic feet
Capacity (liters)	360 liters	518.1 liters	680 liters
Tananaratura ranga	00 50 0 0 0 10		

Capacity (liters)	360 liters	518.1 liters	680 liters	
Temperature range	2° to 5° C/ 36° to 41°F			
Interior finish	Corrosion resistant white finish with stainless steel bottom.			
Finish	Corrosion resistant white finish.			
Doors	2	2	2	
Exhibition levels	3	3	3	
Lamps	2 (32 w)	2 (32 w)	2 (32 w)	
Insulation	High density polyurethane			
Cooling system	Gravity coil & hidden floor coil.			
Refrigerant	R-134 a			
Volts	115V/60 Hz (220 V/50 Hz optional)			
Compressor	1/4 HP	1/4 HP	1/3 HP	
Net Weight	127 kg/264.5 lb	180 kg/396.8 lb	235 kg/518 lb	

SPECIFICATIONS

3 EXHIBITION LEVELS

Double tempered curved glass allows complete product visibility on its 3 exhibition levels



EXCELLENT PRODUCT PRESENTATION

The curved frontal glass of the TORREY TEM deli cases attractively showcase products and brings modernity to your exhibition.

REAR SLIDING GLASS DOORS

Allow quick access to products, saving time and money.

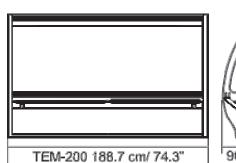




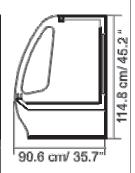
WIDE STAINLESS STEEL TOP USEFUL **AS WORKING TABLE**

Wide stainless steel top, useful as working table, fits a TORREY electronic scale or a meat slicer.

DIMENSIONS



TEM-150 144 cm/56.6" TEM-100 100 cm/39.3"



DISTRIBUTED BY

ALL INFORMATION IS SUBJECT TO CHANGE WITHOUT NOTICE